NORTHERN LIGHTS™ SERIES

DIRECT-VENT FIREPLACES

MOUNTED INSIDE OF NAILING FLANGE

(FLAT)

Sabination

(965 mm)

MOUNTED INSIDE OF (445 mm)

FOR ONE SIDED APPLICATION, STUDS ARE NOT MOUNTED TO THE REAR OF NAILING FLANGES

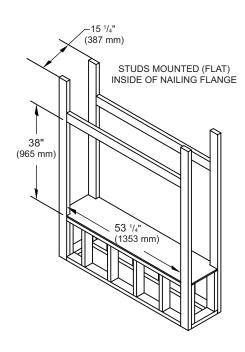
(965 mm)

(17 1/2"

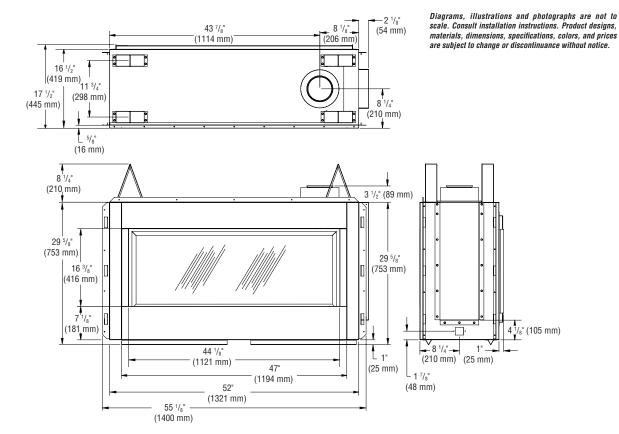
(445 mm)

FOR ONE SIDED APPLICATION, STUDS ARE NOT MOUNTED TO THE REAR OF NAILING FLANGES





Framing Dimensions for See-Thru Application



NOTE: DIAGRAMS & ILLUSTRATIONS ARE NOT TO SCALE.

P/N 900633-02, REV. B, 02/2019

Fireplace Dimensions



Page 1 of 2

NORTHERN LIGHTS™ SERIES

Product Info

Cat. No.	Model	Weight	Cu. Ft.
F2535	NorthernLights43TEN	296 lb.	24.5
F2536	NorthernLights43TEP	296 lb.	24.5

isting



Report No. F11-026

Listed by PFS Corporation to - ANSI Z21.50/CSA 2.22 standard as vented gas fireplace and applicable sections of Z21.97 standard for outdoor decorative gas appliance (When installed as a see thru unit using outdoor kit model LDSTO).

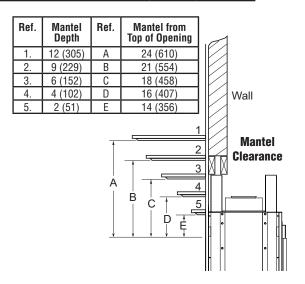
Minimum clearances to combustibles for the fireplace are as follows:			
*Back and Sides	1"	26 mm	
Perpendicular Walls	8"	203 mm	
Floor (from bottom of fireplace)	0"	0 mm	
Ceiling (from bottom of fireplace)	63"	1601 mm	
Top of Standoffs	0"	0 mm	

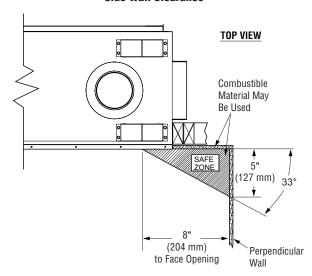
*For back and sides of fireplace, do not pack with insulation or other materials.

Hearth Extension

A hearth extension is not required with this fireplace. Any hearth extension used is for appearance only and does not have to conform to standard hearth extension installation requirements.

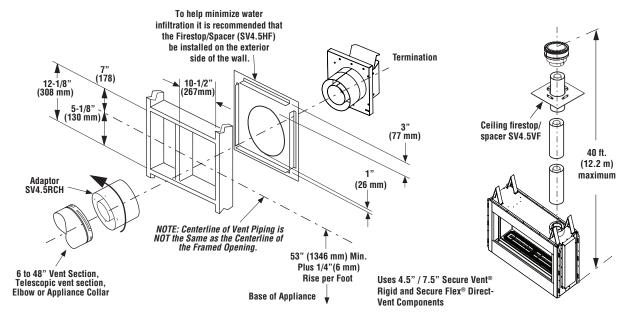
Side Wall Clearance





Horizontal Termination Installation

Vertical Termination Installation



NOTE: DIAGRAMS & ILLUSTRATIONS ARE NOT TO SCALE.

Printed in U.S.A. © 2016 Innovative Hearth Products

P/N 900633-02 REV. B 02/2019



Specifications and clearances are subject to change without notice.

Refer to Installation Manual before installation of these appliances for undated dimensions and instructions.